SEE THROUGH DIFFERENT EYES



PRESS CONFERENCE

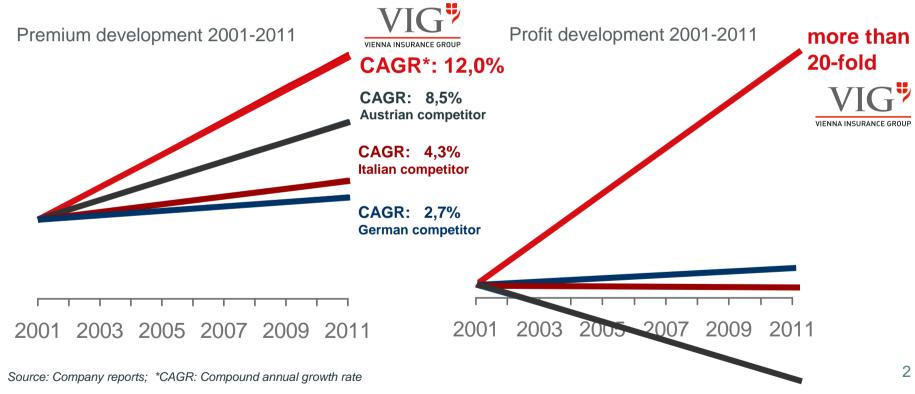
Development of Vienna Insurance Group in the first half year 2012

Vienna, 22 August 2012

Development 2001 - 2011



Double-digit growth in premium AND profit in the last 10 years







Welcome to the family of VIENNA INSURANCE **GROUP AG** Wiener Versicherung Gruppe





ITALY BRANCH

WIENER

STÄDTISCHE

VIENNA INSURANCE GROUP

Ionau

VIENNA INSURANCE GROUP

SLOVENIA BRANCH

WIENER

STADTISCHE

VIENNA INSURANCE GROUP





CZECH REPUBLIC











































SERBIA WIENER

STÄDTISCHE

VIENNA INSURANCE GROUP









































GPIA

IRAO

SIGMA

interalbanian (VIENNA INSURANCE GROUP **MINTERSIG**

VIENNA INSURANCE GROUP





WINNER

VIENNA INSURANCE GROUP

WINNER WINNER

VIENNA INSURANCE GROUP













Expansion in Austria and CEE



2001		2012
11	Countries	25
around 20	Companies	around 50
around. 10,000 (thereof around 4,300 outside of Austria)	Employees around 24,000 (there of around 19,000 outside of Austria)	
		Listed in Vienna und Prague

isted in vienna und Pragu

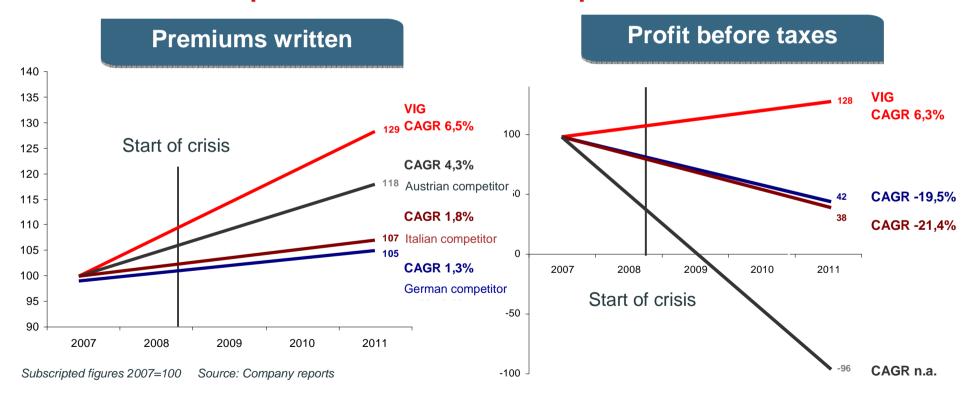
S&P-Rating: A+ with stable outlook (best rating in ATX)

VIG with stable business development



2007 - 2011

Crisis-proof: Low volatilities despite difficult times



VIG biggest network in CEE

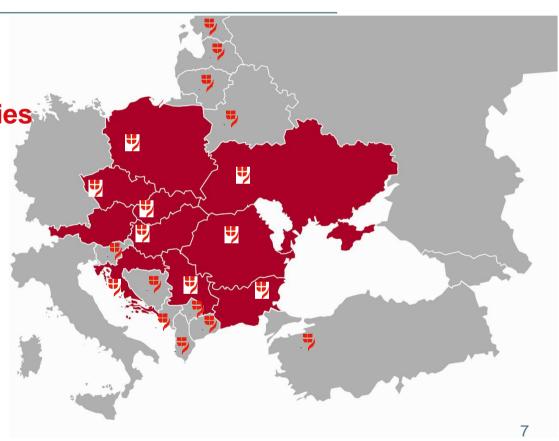


VIG active in 20 CEE-countries

German competitor: 9

• Italian competitor: 12

• Austria competitor: 15



Source: Company reports

Strategic cornerstones of VIG



Clear orientation

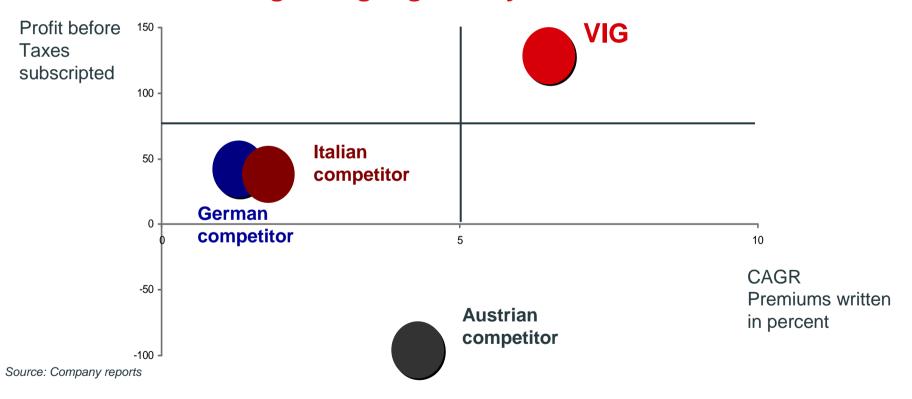
- Concentration on insurance business
- Focus on Austria and CEE
- Multi-brand strategy
 Strategic cooperation with Erste Group
- 4 Local entrepreneurship

VIG: Highly profitable growth



2007 - 2011

VIG is growing organically 20% above market

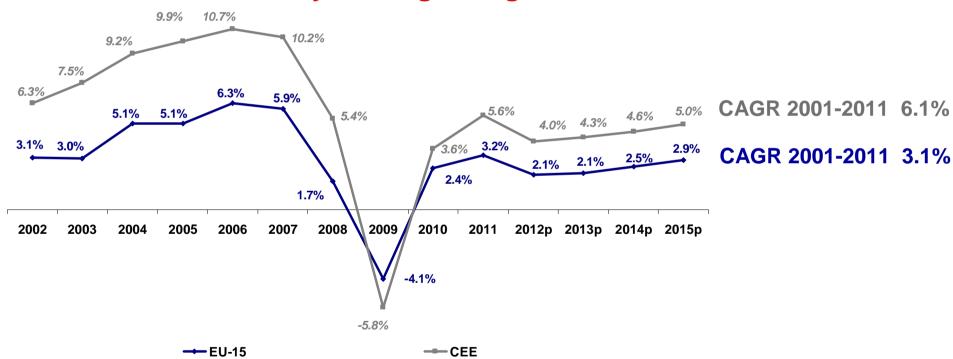


CEE will grow faster than Western Europe in future



GDP per capital (real, purchasing power adjusted)

Economy is still growing double-times in CEE

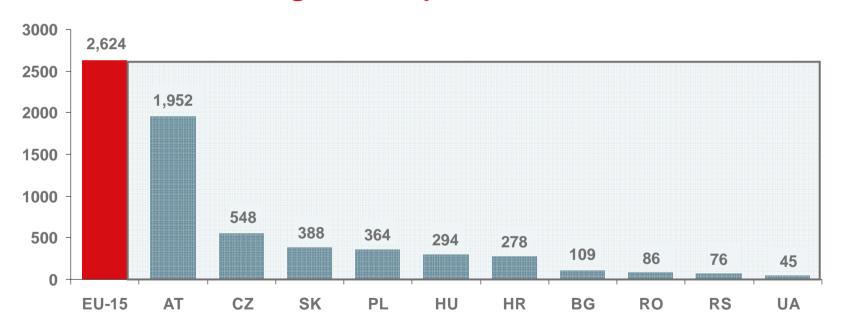


Focus CEE: Growth potential for many years



Premiums written per capital (insurance density), in EUR

Huge market potential in CEE

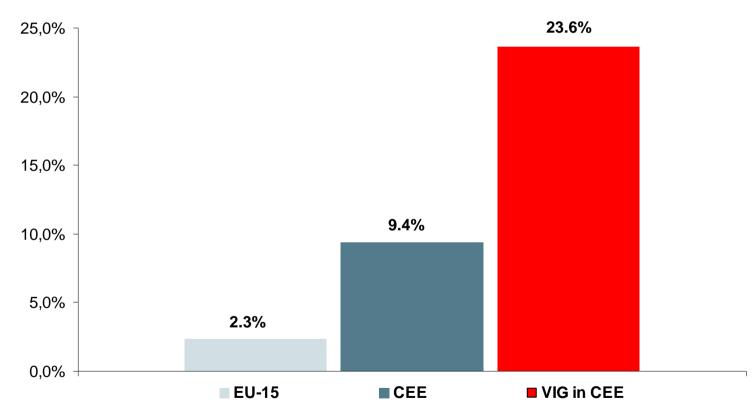


Source: Local insurance authorities

More dynamic premium per capita development in CEE



CAGR 2001 - 2011



Source: SIGMA

VIG best-positioned



Core market analysis, Total market

	VIG	German competitor	Italian competitor	Austrian competitor
Austria	1.	4.	3.	2.
Czech Republic*	1.	4.	2.	7.
Slovakia	1.	2.	3.	5.
Poland	4.	3.	8.	9.
Romania	1.	3.	5.	8.
Bulgaria	2.	1.	7.	8.
Croatia	4.	3.	8.	10.
Serbia	4.	-	2.	5.
Hungary	8.	1.	2.	6.
Ukraine**	5.	18.	12.	2.

^{*} Data 1-6 2012; ** Data 1-12 2011; Source: Local insurance authorities, 1-3 2012



Half year results and current news

Highlights



Development of VIG in first half year 2012

Record result in premiums written and profit before taxes

- More than EUR 5.2 bn. premium income (+11.7%)
- Group profit surpasses the 300-million-euro-threshold
 Increase of profit before taxes to EUR 301.7 mn. (+6.9%)
- Increase of profit before taxes in CEE by significant 13,6%
- Combined Ratio decreased to excellent 96.6% (-0.5%p)

Further highlights



Multiple awards for quality

- Czech Republic: Kooperativa Prague 4th time in a row "Insurance of the year"
- Romania: Asirom as "best Nonlife-insurer" awared Merger Omniasig/BCR Nonlife sucessfully closed
- Croatia: Erste Osiguranje "best Bank-insurer"
- Poland: Acquisition Polisa closed
 Merger InterRisk/PZM occured
- Russia: Sale of russian investments*
- Ringturm wrapped for the first time a CEE-artist**
- Kids Camp 2012**

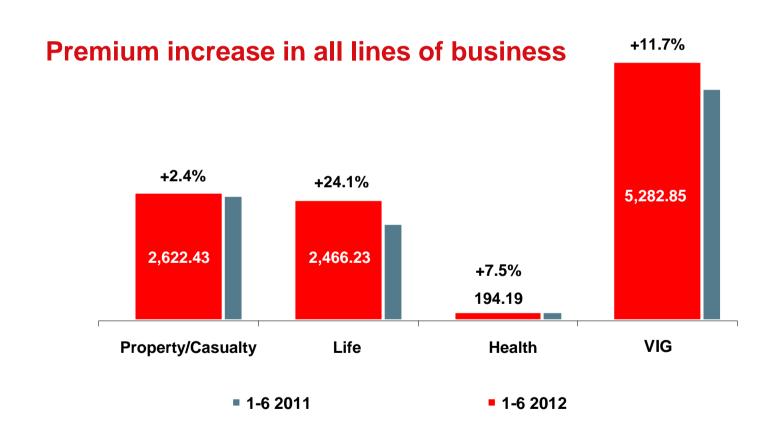
^{*} subject to official approval

^{**} powered by the main shareholder of Vienna Insurance Group

Premiums



Premiums written by lines of business, IFRS, in EUR mn.

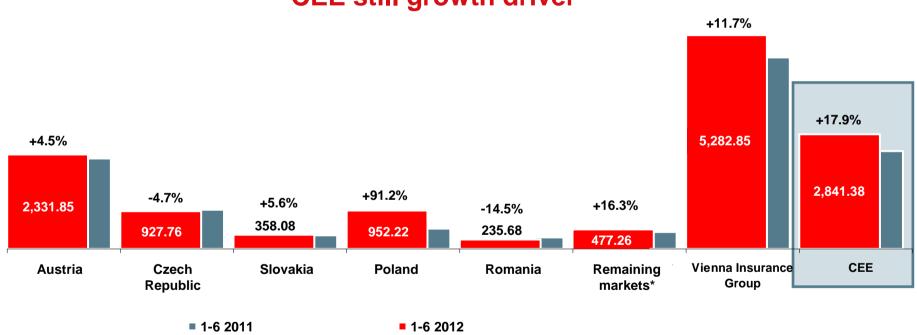


Premiums



Premiums written by regions, IFRS, in EUR mn.





^{*} Remaining markets: Albania, Baltic States, Bulgaria, Croatia, Georgia, Germany, Hungary, Liechtenstein, Macedonia, Serbia, Turkey, Ukraine

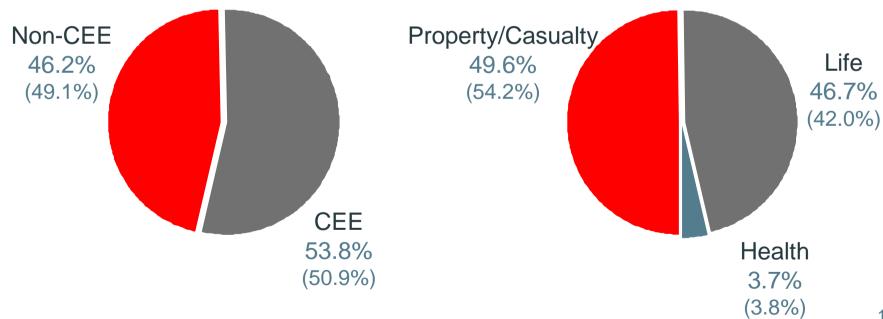
Premiums: CEE share still increasing



1-6 2012 (1-6 2011)

% share by region

% share by lines of business

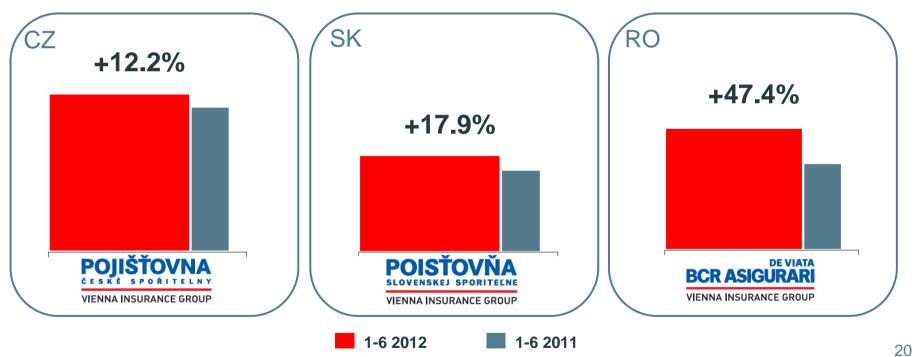


s Versicherung Gruppe



Life, regular premiums

Double-digit growth with a strong bankpartner



Top market-position in Austria and CEE



Leading insurer: Excellent market-position in Austria and CEE

No. 1	Top 3	Top 5	Top 10
Austria	Poland ¹	Croatia	Hungary
Czech Republic	Albania	Serbia	Bosnia- Herzegovina
Slovakia	Bulgaria	Ukraine	
Romania	Georgia		
	Makedonia		

Core market share

VIG leading with 17.3%

German competitor 9.0%

Italian competitor 11.9%

Austrian competitor 10.1%

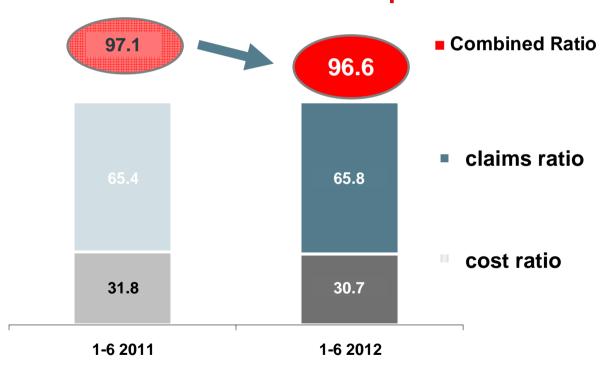
Core markets further VIG-markets

Combined Ratio



Net, in percent

Combined Ratio decreased despite severe weather

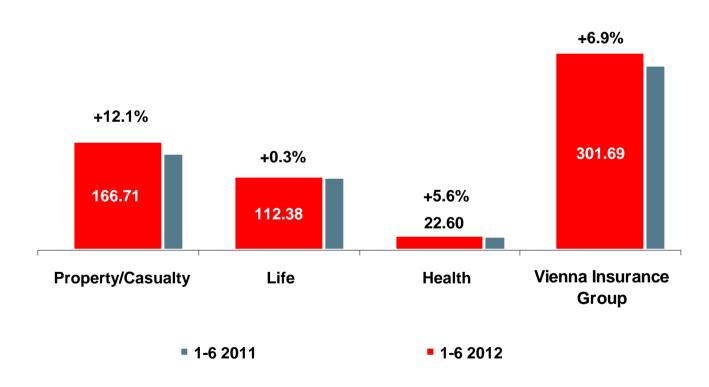


Profit before taxes



By lines of business, IFRS, in EUR mn.

Continuing increase in profits despite difficult market conditions

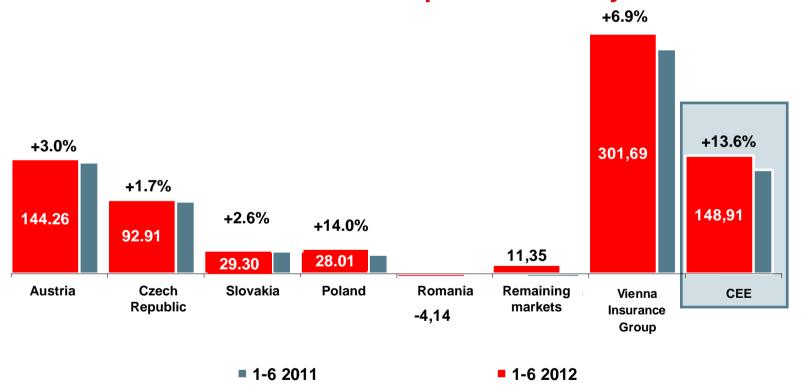


Profit before taxes



By regions, IFRS, in EUR mn.

Considerable increase in profit in CEE by 13.6%



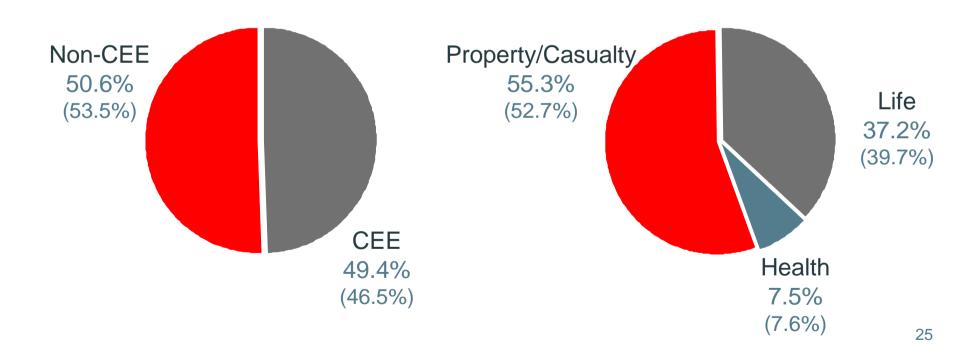
Profit before Taxes



1-6 2012 (1-6 2011)

% share by region

% share by lines of business



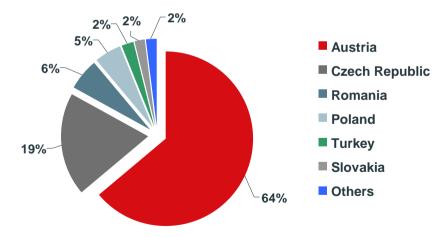
Severe weather



As of 31.7.2012

Loss due to severe weather especially in Austria, Czech Republic, Romania and Poland

- Number of damages: over 76,700
- Expenses (after reinsurance): around EUR 85 mn.
- Affected countries:

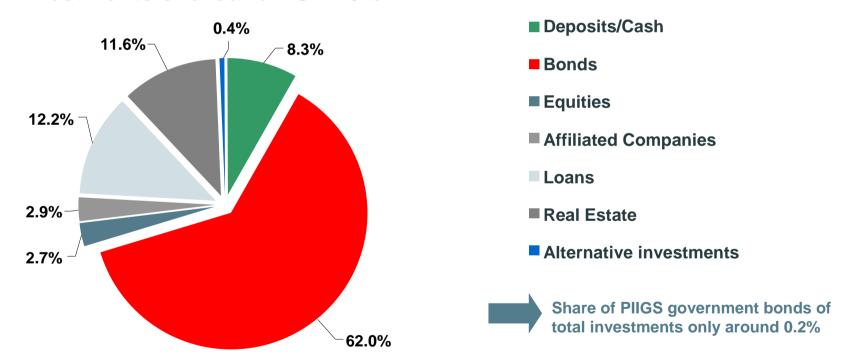


Conservative investment strategy



As of 30.6.2012

Total investments of around EUR 29 bn.

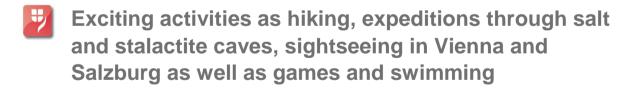


Kids Camp 2012 – Lived social responsibility

VIENNA INSURANCE GROUP

Summer, Fun and sunshine for 500 kids

- about 500 kids of VIG employees of 25 countries
- 14 days summer holidays in three different summer camps
 - "City Camp" in Strebersdorf
 - "Country Camp" in Wagrain
 - "Mountain Camp" in Altaussee



Advancement of intercultural exchange and contribution to a harmonic together







Thank you for your attention!

Disclaimer



These materials do not constitute or form part, or all, of any offer or invitation to sell or issue, or any solicitation of any offer to purchase or subscribe for, any securities in any jurisdiction in which such solicitation, offer or sale would be unlawful, nor shall part, or all, of these materials form the basis of, or be relied on in connection with, any contract or investment decision in relation to any securities.

These materials contain forward-looking statements based on the currently held beliefs and assumptions of the management of VIENNA INSURANCE GROUP AG Wiener Versicherung Gruppe ("VIG"), which are expressed in good faith and, in their opinion, reasonable. These statements may be identified by words such as "expectation" or "target" and similar expressions, or by their context.

Forward-looking statements involve known and unknown risks, uncertainties and other factors, which may cause the actual results, financial condition, performance, or achievements of VIG, or results of the insurance industry generally, to differ materially from the results, financial condition, performance or achievements express or implied by such forwardlooking statements. Given these risks, uncertainties and other factors, recipients of this document are cautioned not to place undue reliance on these forward-looking statements. VIG disclaims any obligation to update these forward-looking statements to reflect future events or developments.