



Press Conference

VIENNA INSURANCE GROUP Annual result 2014

Vienna, 14 April 2015

Vienna Insurance Group



| A GLANCE AT 2014/2015 | | |
|-----------------------|---|--|
| Bond | Successful bond issue: VIG places EUR 400mn Coupon 3.75% p.a. for 11 years, floating rate thereafter / Maturity: 31 years | |
| Market entry | With Moldova last country to be covered in CEE – VIG is represented in 25 countries | |
| Acquisitions closed | Skandia (Poland) Vienna Life (formerly AXA Biztosító, Hungary) Donaris (Moldova) | |
| Social Active Day | 33,200 working hours = 23 years of work Social commitment by VIG Employees | |

Vienna Insurance Group




| HIGHLIGHTS 2014 | | |
|---------------------|---|--|
| Premium volume | EUR 9.1 bn (-0.8%) • Adjusted for exchange rates +0.9% | |
| Combined Ratio | Combined Ratio at very good 96.7% reduced by -3.9%p | |
| Profit before taxes | EUR 518 mn (+46.0%) • profit after tax and minorities at EUR 367mn (+56.5%) | |
| Earning per share | Earnings per share EUR 2.75 • increase of 75% | |
| Dividend proposal* | Increase in the dividend per share by 10 Cent to EUR 1.40 | |

^{*} subject to the approval of the competent corporate bodies

VIG - Value Inspired Growth





Market share

Leading insurer in Austria and CEE

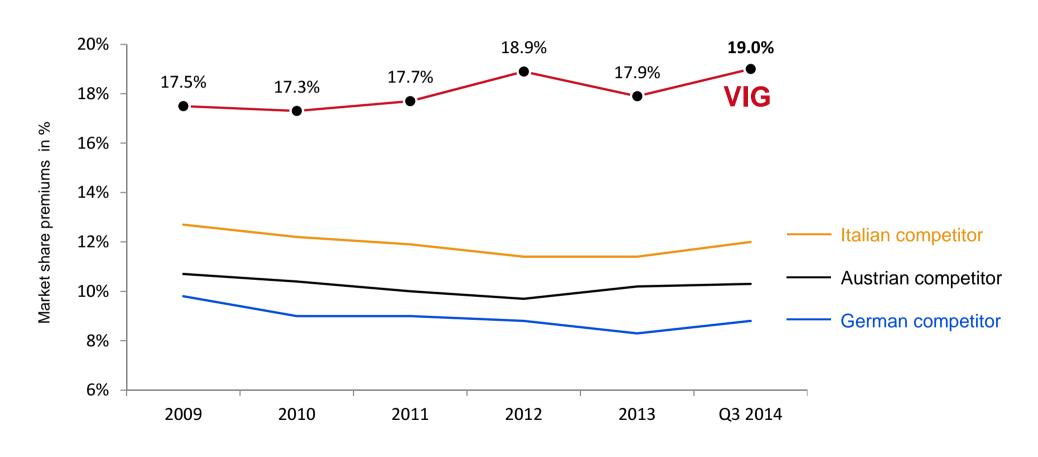




Market share

VIG the clear No 1 in its core markets



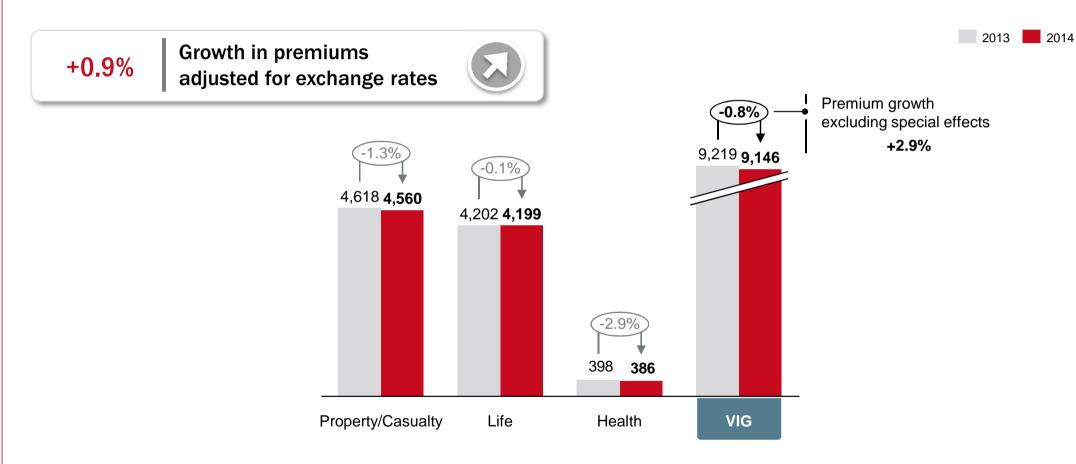


^{*} Core markets: Austria, Czech Republik, Slovakia, Poland, Romania, Bulgaria, Croatia, Serbia, Ukraine, Hungary; Data as of Q3 2014

Premiums



Gross written premiums by lines of business, IFRS, in EUR mn



Premiums

Gross written premiums by regions, IFRS, in EUR mn



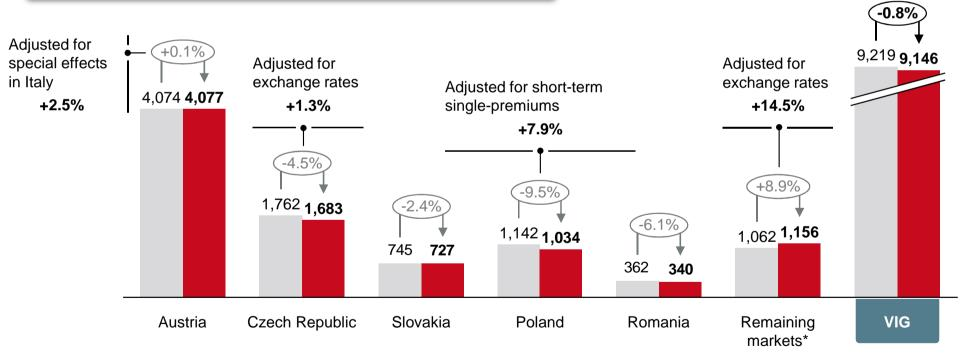
2013

2014

STABLE AT EUR 9.1bn

"Remaining markets" again with pleasant growth





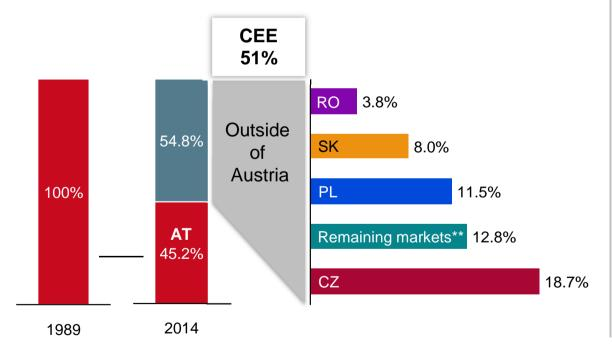
^{*} AL, BA, BG, DE, EE, FL, GE, HR, HU, LT, LV, MD (as of 31.12.2014), MK, RS, TR, UA

Premiums

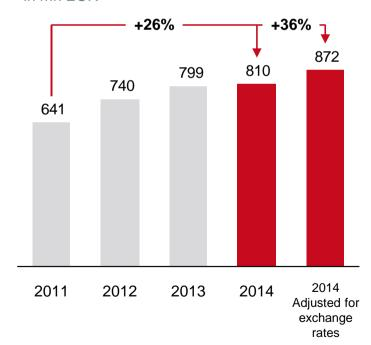


CEE More than half of premiums generated in CEE





Gross written premiums Remaining markets CEE in mn EUR



^{*} Not taking into account the "central functions" and "consolidation"

^{**} AL, BA, BG, DE, EE, FL, GE, HR, HU, LT, LV, MD (as of 31.12.2014), MK, RS, TR, UA

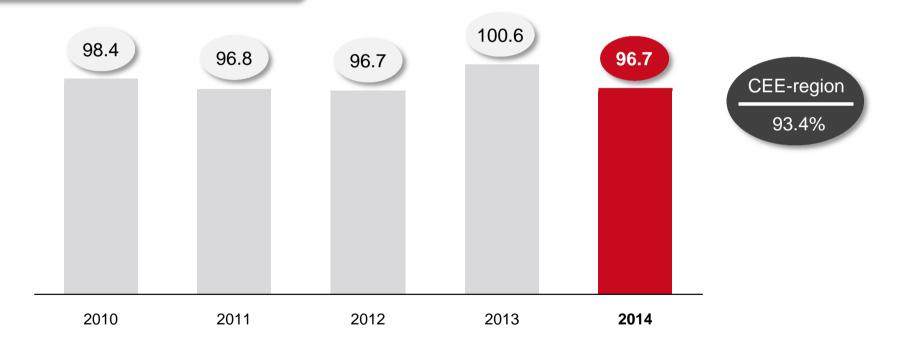
Combined Ratio

net, in %



-3.9p%

Significant improvement of Combined Ratio



Profit before taxes

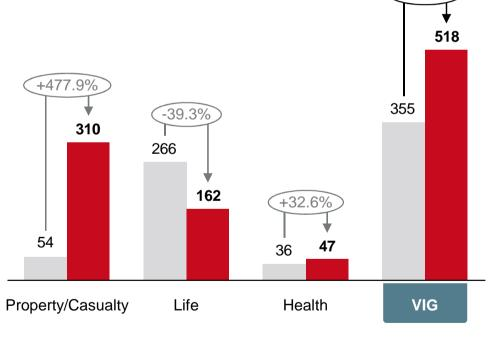
By lines of business, IFRS, in EUR mn



2013 2014



Significant increase in profit in 2014



...despite

+46.0%

- Impairment Hypo Alpe Adria total EUR 79 mn
- > Exchange rate effects
- Bad weather claims

Profit before taxes

By regions, IFRS, in EUR mn

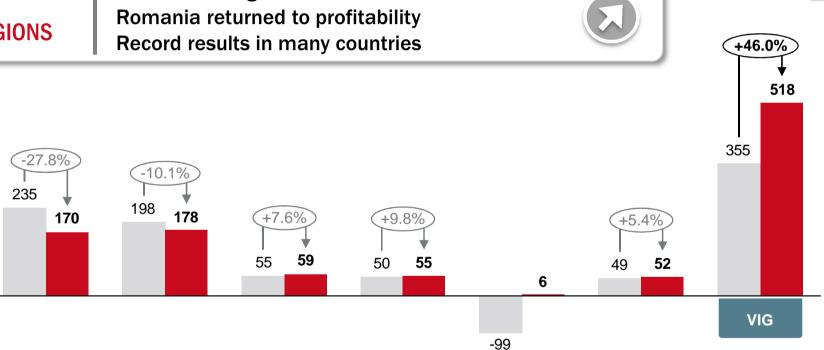


2013

2014



CZ contributing more than AT for the first time Romania returned to profitability Record results in many countries



Austria Czech Republic Slovakia Poland Romania markets*

Remaining

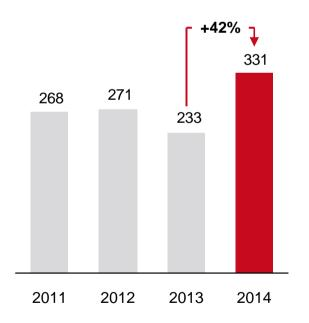
^{*} AL, BA, BG, DE, EE, FL, GE, HR, HU, LT, LV, MD (as of 31.12.2014), MK, RS, TR, UA

CEE

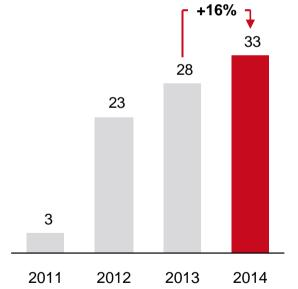
Profitable growth over the years in CEE



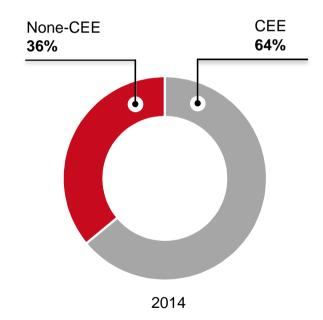
Profit before taxes
CEE
in mn EUR



Profit before taxes
Strong growth of
Remaining markets CEE
in mn EUR

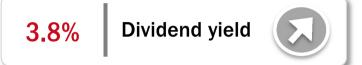


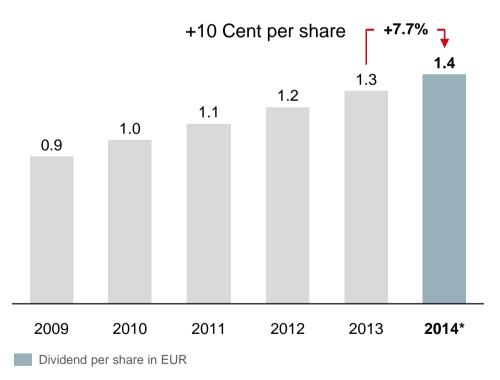
Profit share according to regions:
Two thirds coming from CEE

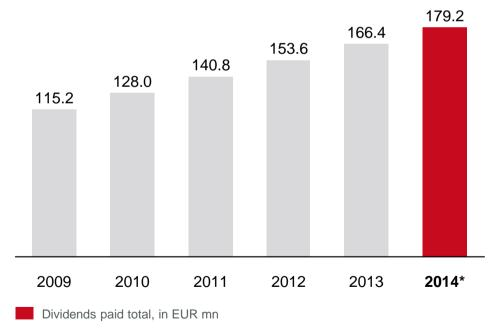


Steady dividend payout policy for investors 2014, in EUR









^{*} subject to the approval of the competent corporate bodies



Embedded Value

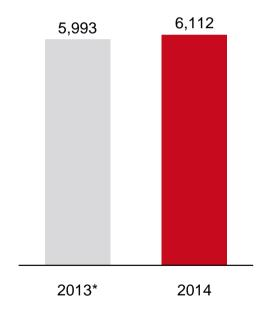
Group Embedded Value 2014

in mn EUR



EUR 119mn (+2.0%)

Return on Group Embedded Value



...generating value
despite
low interest rate
environment

*Adjusted Group Embedded Value

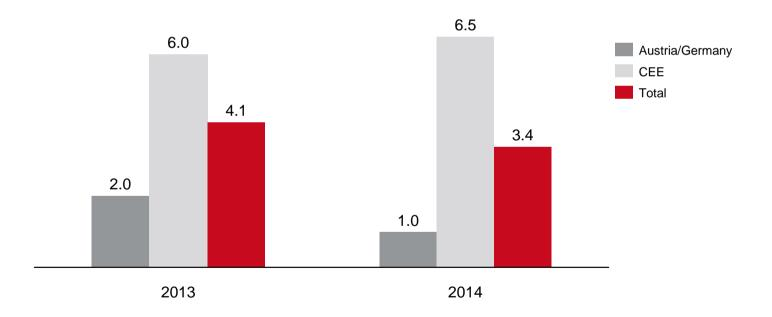
Group Embedded Value 2014

New business margin in %



CEE new business margin

excellent level on an international comparison





Engagement

Social Active Day 2014

Social commitment













Thank you for your attention

THE LEADING **INSURANCE SPECIALIST** IN AUSTRIA AND CEE.





AUSTRIA





S-VERSICHERUNG VIENNA INSURANCE GROUP

ITALY BRANCH

WIENER

STADTISCHE

VIENNA INSURANCE GROUP

S||onau

VIENNA INSURANCE GROUP

SLOVENIA BRANCH

WIENER

STADTISCHE

VIENNA INSURANCE GROUP

SLOVAKIA





POISTOVŇA SLOVENSKEJ SPORITECNE VIENNA INSURANCE GROUP

POLAND

COMPENSA &

VIENNA INSURANCE GROUP

InterRisk 6

VIENNA INSURANCE GROUP

BULGARIA







VIENNA INSURANCE GROUP

BENEFIA VIENNA INSURANCE GROUP





ROMANIA

OMNIASIG

VIENNA INSURANCE GROUP

ASIROM 4

VIENNA INSURANCE GROUP

BCR ASIGURARI VIENNA INSURANCE GROUP

CZECH REPUBLIC













CROATIA



ERSTE OSIGURANJE

HUNGARY







SERBIA



UKRAINE

















































January 2015 www.vig.com